Copperhead™ High Speed Dual Transformers

INRC©RE

Ruggedized



- Compliant with ANSI X3T111, Fiber Channel, FC-PH-3 for quarter/full speed applications, SMPTE, IEEE1394 Firewire
- Moisture Sensitivity: Level 3
- Pick and place compatible
- Peak temperature profile 250°C; NL parts peak temperature is 245°C

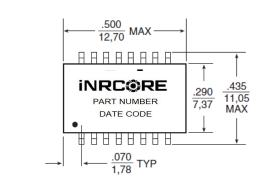
| Electrical Specifications @ 25°C — Operating Temperature -55 C to +125°C | | | | | | | | | | |
|--|----------------------|--------------------------------|---------------------------------------|------------------------------|----------------------|----------------------------|--|--|--|--|
| Part Number | Turns Ratio (±5%) | Primary Inductance (µH MIN) | Rise Time @ 20& to 80% (pS MAX) | DC Resistance $(\Omega$ MAX) | Hi-Pot (Vrms MIN) | Insertion Loss (dB MAX) | Application Nominal Bit Rate (Mbaud) | | | |
| T-330SCT | 1CT:1CT | 26 @ 1Vrms, 100kHz | 350 | 0.2 | 1,500 | -1.5 @ 15-165MHz | 265.6 (1/4 speed) | | | |
| T-531SCT | 1CT:1CT | 7.5@1Vrms, 100kHz | 325 | 0.2 | 1,500 | -2.0 @ 50-265MHz | 531 (half speed) | | | |
| T-1062SCT | 1CT:1CT | 3.75@1Vrms, 100kHz | 280 | 0.2 | 1,500 | -2.0 @ 100-531MHz | 1,062.5 (full speed) | | | |
| T-1250SCT | 1CT:1CT | 3.75@1Vrms, 100kHz | 280 | 0.2 | 1,500 | -2.0@125-650MHz | 1,250 | | | |
| T-1485SCT | 1CT:1CT | 3.75@1Vrms, 100kHz | 270 | 0.2 | 1,500 | -2.0 | 1,485 (SMTPE) | | | |
| T-3200SCT | 1:1 | 0.70 | 200 | 0.2 | 1,500 | -4.5 | 1,485 (SMTPE) | | | |

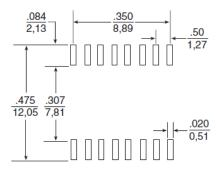
Note: For RoHS compliant parts, add suffix "NL" to the end of part number.

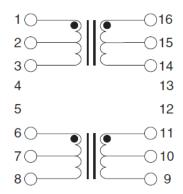
Mechanicals

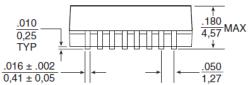
Electrical Schematics

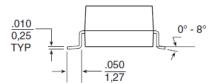
T-330SCT, T-531SCT, T-1062SCT, T-1250SCT, and T-1485SCT

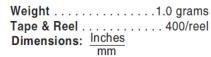










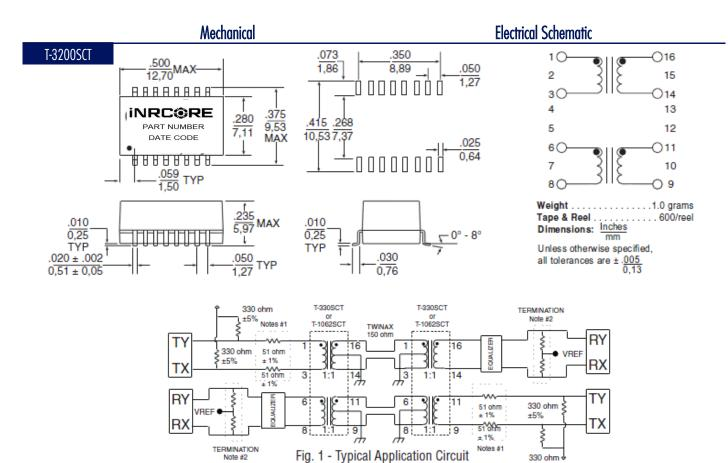


Unless otherwise specified, all tolerances are $\pm .005 \atop 0.13$

CopperheadTM High Speed Dual Transformers

Ruggedized





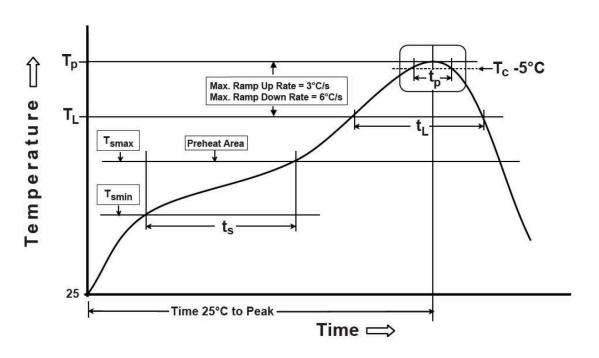
- 1. The transformer, 51 Ω resistors, and the impedance of the driver are matched to achieve the best return loss (S11) for the transmitter of the 150 Ω system.
- 2. The total impedance of termination resistor network is 150 $\Omega_{\rm c}$
- When laying out PCB, transmission line methods must be utilized to maintain return loss and signal integrity. Transformer must be located within .50 of the DB9
- connector.
- 4. It is recommended that the center tap (CT) of transformer(s), cable side, be connected to earth/ chassis (cable shield) ground either directly or via a transient voltage suppressor (TVS) type component and earth/chassis ground should be "AC-coupled" to signal (digital) ground through a 0.27uF, 500v capacitor.





Ruggedized

Non-Lead Recommended Reflow Profile (Based on J-STD-020D)



| T _{SMIN} (°C) | T _{SMAX} (°C) | T _L (°C) | T _P (°C MAX) | t _S (s) | t _L (s) | t _P (s MAX) | Ramp-up rate (T _L to T _P) | Ramp-down rate (T _P to T _L) | Time 25°C to peak temperature (s MAX) |
|------------------------|------------------------|------------------------|----------------------------|--------------------|-----------------------|---------------------------|---|---|---|
| 150 | 200 | 217 | 245 | 60-120 | 60-150 | 30 | 3°C/s MAX | 6°C/s MAX | 480 |

Notes:

- 1. All temperatures measured on the package leads.
- 2. Maximum times of reflow cycle: 2.

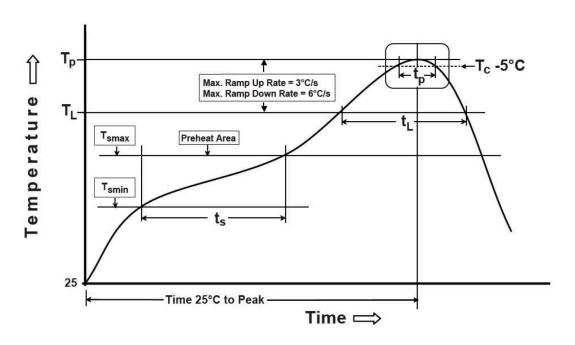


Copperhead™ High Speed Dual Transformers





Tin/Lead Recommended Reflow Profile (Based on J-STD-020D)



| T _{SMIN} (°C) | T _{SMAX} (°C) | T _L (°C) | T _P (°C MAX) | t _S (s) | t _L (s) | t _P (s MAX) | Ramp-up rate (T _L to T _P) | Ramp-down rate $(T_P \text{ to } T_L)$ | Time 25°C to peak temperature (s MAX) |
|------------------------|------------------------|------------------------|----------------------------|--------------------|-----------------------|---------------------------|---|--|---|
| 100 | 150 | 183 | 235 | 60-120 | 60-150 | 20 | 3°C/s MAX | 6°C/s MAX | 360 |

Notes:

- 1. All temperatures measured on the package leads.
- 2. Maximum times of reflow cycle: 2.

For More Information

iNRCORE,LLC 311 Sinclair Road Bristol, PA 19007-6812 U.S.A Tel: + 1.215.781.6400 Fax: +1.215.7816430

Global Sales Representatives and Locations:

http://www.inrcore.com

Performance warranty of products offered on this data sheet is limited to the parameters specified. Data is subject to change without notice. Other brand and product names mentioned herein may be trademarks or registered trademarks of their respective owners. © Copyright, 2020. iNRCORE, LLC. All rights reserved.



www.inrcore.com